# HAMMERTONSTUDIO

# SCB0089-03



## MESA SWAG MULTI-PENDANT 3 PC.

Featuring beautifully striated crystal glass diffusers that evoke the rugged beauty of Southwest landscapes, this versatile chandelier style enables customization of the placement and height of each pendant. Mesa glass is individually handcrafted by Hammerton artisans in Salt Lake City and illuminated with integrated LED. Choose from several glass colors and finishes.








Matte Black (MB)

### **Glass** Colors





Smoke

Product Notes-PLEASE READ:

All Hammerton Studio fixtures are handcrafted by artisans. Subtle imperfections reflect the mark of the maker and should be
expected.

expected. • This product may incorporate both steel and aluminum material. Transparent finishes may vary between steel and aluminum components.

• Products incorporating artisan blown and cast glass may create dramatic patterns of light and shadow on surrounding surfaces. While this is often desirable, shadowing can be minimized by adding recessed ceiling light to the installation area.

#### **General Notes:**

Visit studio.hammerton.com to read our complete warranty.

• All dimensions are in inches unless otherwise noted. Dimensions may vary up to 7/8".

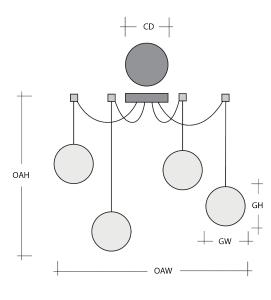


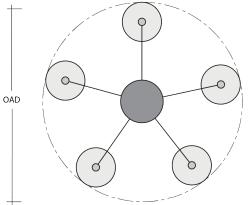
**Scan for Product** 



# HAMMERTONSTUDIO

# MESA SWAG MULTI-PENDANT 3 PC.





# **Project Notes**

Name: Location: Quantity: Quality: Finish Color: Glass Color:

# Notes:

© Copyright 2023. All rights in design, detail or invention of this drawing are reserved as the property of Hammerton. Any imitation or adaptation without written consent is strictly prohibited. Hammerton Inc. | 217 Wright Brothers Drive, Salt Lake City Utah | studio.hammerton.com | info@hammerton.com

Product Dimensions		Inches
OAH	Over All Height: Min-Max	15.2 - 120
OAW	Over All Width: Min-Max	17.4 - 296.4
CD	Canopy Diameter	6

Glass Din	nensions	
	Large Glass Quantity	1
GH-GW	Large Glass Size: GH x GW	10.8 x 8.4
	Medium Glass Quantity	1
GH-GW	Medium Glass Size: GH x GV	5.8 x 7.6
	Small Glass Quantity	1
GH-GW	Small Glass Size: GH x GW	4.8 x 6.3
Electrical		
Bulb-Lamping Quantity 3		
Bulb-Lamping Type		LED
Bulbs Included		N/A
Wattage		16
Voltage		120
Total Source Lumens		1261

Dimming Type	Forward/Reverse Phase
Dimming Type	to 1%
Correlated Color Temp: CCT	2700K or 3000K
Color Rendering Intex: CRI	93+
Certification	ETL

Installation & Mounting

Weight: Lbs	9
Mounting Type	J-Box Ceiling Mount
Flat or Sloped	Flat or Slope
Location	Indoor/Dry
Suspension Type	Ceiling Mount

### Other Information

Construction Material	Aluminum, Glass
Warranty	Limited Lifetime