HAMMERTONSTUDIO

SCB0065-12




COSMOS SWAG MULTI-PENDANT 12 PC.

Featuring a standard configuration of all three Nebula artisan blown crystal glass styles, this versatile chandelier enables customization of the placement and height of each pendant. Pair your preferred glass color with either an LEDilluminated cast crystal glass diffuser in a choice of three styles, or with an E26 base that takes one 40W bulb.



Glass Colors





Smoke

Product Notes-PLEASE READ:

• All Hammerton Studio fixtures are handcrafted by artisans. Subtle imperfections reflect the mark of the maker and should be

expected. • This product may incorporate both steel and aluminum material. Transparent finishes may vary between steel and aluminum components.

• Products incorporating artisan blown and cast glass may create dramatic patterns of light and shadow on surrounding surfaces. While this is often desirable, shadowing can be minimized by adding recessed ceiling light to the installation area.

General Notes:

Visit studio.hammerton.com to read our complete warranty.

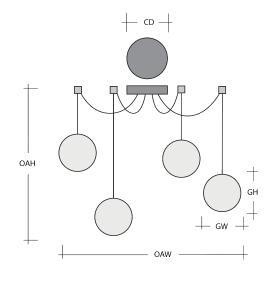
• All dimensions are in inches unless otherwise noted. Dimensions may vary up to 7/8".

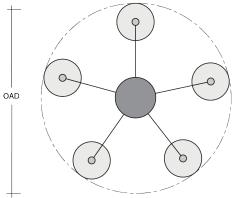
Scan for Product & Install Info



HAMMERTONSTUDIO

COSMOS SWAG MULTI-PENDANT 12 PC.





Project Notes

Name: Location: Quantity: Quality: Finish Color: Glass Color:

Notes:

© Copyright 2023. All rights in design, detail or invention of this drawing are reserved as the property of Hammerton. Any imitation or adaptation without written consent is strictly prohibited. Hammerton Inc. | 217 Wright Brothers Drive, Salt Lake City Utah | studio.hammerton.com | info@hammerton.com

| Product Dimensions | | Inches |
|--------------------|--------------------------|------------|
| OAH | Over All Height: Min-Max | 18.5 - 120 |
| OAW | Over All Width: Min-Max | 17 - 296 |
| CD | Canopy Diameter | 9 |

Glass Dimensions Large Glass Quantity 4 GH-GW Large Glass Size: GH x GW 11.1x8 Medium Glass Quantity 4 GH-GW Medium Glass Size: GH x GW 9.8x9.7 Small Glass Quantity 4 GH-GW Small Glass Size: GH x GW 7.4x10

Electrical

| Etoothout | |
|----------------------------|--------------|
| Bulb-Lamping Quantity | 12 |
| Bulb-Lamping Type | INCANDESCENT |
| Bulbs Included | N/A |
| Wattage | 40 |
| Voltage | 120 |
| Total Source Lumens | N/A |
| Dimming Type | N/A |
| Correlated Color Temp: CCT | N/A |
| Color Rendering Intex: CRI | N/A |
| Certification | ETL |
| | |

Installation & Mounting

| Weight: Lbs | 73 |
|-----------------|---------------------|
| Mounting Type | J-Box Ceiling Mount |
| Flat or Sloped | Flat or Slope |
| Location | Indoor/Dry |
| Suspension Type | Ceiling Mount |

Other Information

| Construction Material | Steel, Glass |
|-----------------------|------------------|
| Warranty | Limited Lifetime |