# HAMMERTONSTUDIO

# SCB0050-09

## ROCK CRYSTAL SWAG MULTI-PENDANT 9 PC.

Capturing the raw beauty of natural quartz, this versatile chandelier style enables customization of the placement and height of each pendant. Each 'Rock Crystal' is individually crafted by Hammerton artisans and illuminated with integrated LED light, eliminating the distraction of a filament bulb. Choose from several glass colors and finishes.



**Metallic Finishes** 






Matte Black (MB)

### **Glass** Colors

(CS)



(GP)



(NB)

Smoke

**Product Notes-PLEASE READ:** 

• All Hammerton Studio fixtures are handcrafted by artisans. Subtle imperfections reflect the mark of the maker and should be

expected. • This product may incorporate both steel and aluminum material. Transparent finishes may vary between steel and aluminum components.

• Products incorporating artisan blown and cast glass may create dramatic patterns of light and shadow on surrounding surfaces. While this is often desirable, shadowing can be minimized by adding recessed ceiling light to the installation area.

#### **General Notes:**

Visit studio.hammerton.com to read our complete warranty.

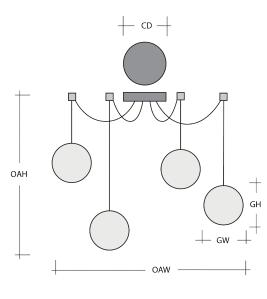
• All dimensions are in inches unless otherwise noted. Dimensions may vary up to 7/8".

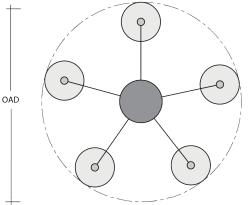
**Scan for Product** & Install Info



# HAMMERTONSTUDIO

# ROCK CRYSTAL SWAG MULTI-PENDANT 9 PC.





# **Project Notes**

Name: Location: Quantity: Quality: Finish Color: Glass Color:

### Notes:

© Copyright 2023. All rights in design, detail or invention of this drawing are reserved as the property of Hammerton. Any imitation or adaptation without written consent is strictly prohibited. Hammerton Inc. | 217 Wright Brothers Drive, Salt Lake City Utah | studio.hammerton.com | info@hammerton.com

Product Dimensions		Inches
OAH	Over All Height: Min-Max	20.8 - 120
OAW	Over All Width: Min-Max	13.5 - 292.5
CD	Canopy Diameter	9

	Large Glass Quantity	3
GH-GW	Large Glass Size: GH x GW	13.5x4.5
	Medium Glass Quantity	3
GH-GW	Medium Glass Size: GH x GW	11.7x4
	Small Glass Quantity	3
GH-GW	Small Glass Size: GH x GW	10.3x3.7

EI	ec	tri	са	l

Bulb-Lamping Quantity	9
Bulb-Lamping Type	LED
Bulbs Included	N/A
Wattage	47
Voltage	120
Total Source Lumens	3080
	Forward/Reverse Phase to
Dimming Type	1%
Correlated Color Temp: CCT	2700K or 3000K
Color Rendering Intex: CRI	93+
Certification	ETL

### Installation & Mounting

Weight: Lbs	26
Mounting Type	J-Box Ceiling Mount
Flat or Sloped	Flat or Slope
Location	Indoor/Dry
Suspension Type	Ceiling Mount

#### Other Information

Construction Material	Aluminum, Glass
Warranty	Limited Lifetime