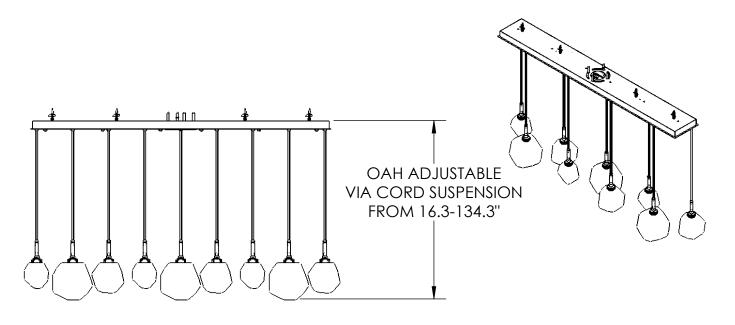
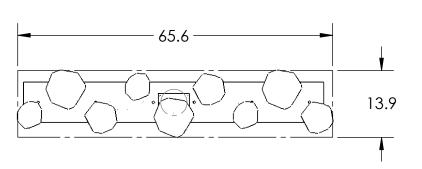
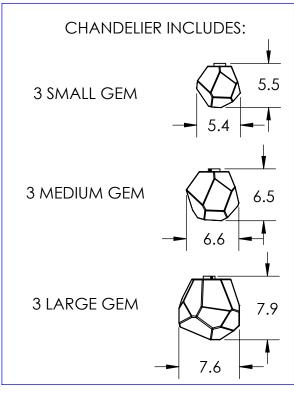
HAMMERTON STUDIO"

SPECIFICATION DRAWING

Collection: GEM Product #: PLB0039-09







ALL DIMESNIONS ARE IN INCHES UNLESS OTHERWISE STATED Visit $\underline{\text{hammertonstudio.com}}$ for product options and specifications.

10/25/2022 B

	Mounting Packet: R Weight(lbs.): 65	Electrical Type: LED CCT: 2700/3000 K
	UL Location: DRY	Elec. Qty: 9 Wattage: 47 Voltage: 120
	Finish: SEE WEB SITE FOR OPTIONS	Source Lumens: Up: N/A Down: 3080
	Top Diffuser: CLOSED	Forward/Reverse Phase Dimmable To 1%
	Bottom Diffuser: CLOSED GLASS	CRI: 93+ Power Factor: >0.9
Ì	All fixtures created by Hammerton are handcraft	ed by artisans. Dimensions may vary up to 7/8".

All tixtures created by Hammerton are handcrafted by artisans. Dimensions may vary up to 7/8"

© Copyright 2021. All rights in design, detail or invention of this drawing are reserved as the property of Hammerton. Any imitation or adaptation without written consent is strictly prohibited.

Hammerton Inc. 217 Wright Brothers Dr. Salt Lake City, UT 84116 (801)973-8095

	Canopy Mounting Detail	
)	62.5	
	8.4	
	5.5	
	MOUNTS TO BUILDING STRUCTURE	