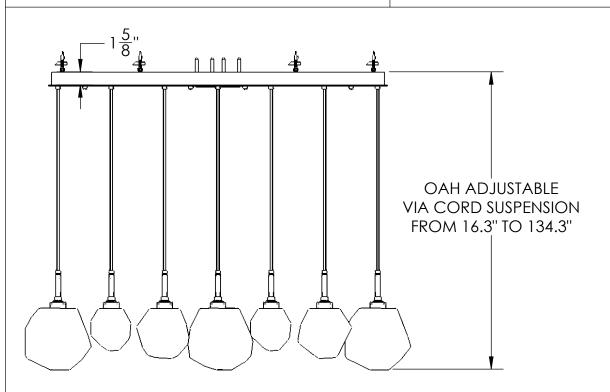
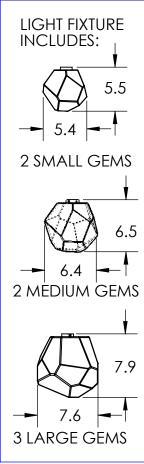
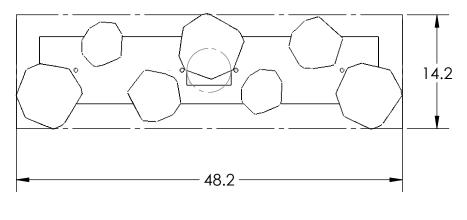
HAMMERTONSTUDIO[®]

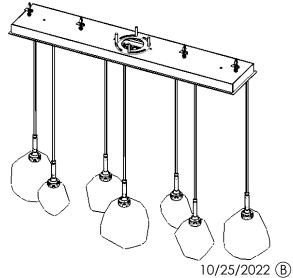
SPECIFICATION DRAWING

Collection: GEM Product #: PLB0039-07









Visit <u>hammertonstudio.com</u> for product options and specifications.

Mounting Packet: R	Weight(lbs.): 41	Electrical Typ	e: LED	CCT:	2700/3000 K
UL Location: DRY		Elec. Qty:7	Wattage: 36		Voltage: 120
Finish: SEE WEB SITE FO	or options	Source Lumens: Up: N/A		Down: 2395	
Top Diffuser: CLOSED		Forward/Reverse Phase Dimmable To 1%			
Bottom Diffuser: CLO	SED GLASS	CRI: 90+	Power Factor: >0.9		
All fixtures created by Hammerton are handcrafted by artisans. Dimensions may vary up to 7/8"					

© Copyright 2016. All rights in design, detail or invention of this drawing are reserved as the property of Hammerton. Any imitation or adaptation without written consent is strictly prohibited.

Hammerton Inc. 217 Wright Brothers Dr. Salt Lake City, UT 84116 (801)973-8095

Mounting Detail
42.4
8.4
Ø 5.5 BOLT CIRCLE
MOUNTS TO BUILDING STRUCTURE